

High Productivity Cooking Electric Tilting Boiling Pan, 300lt, Wall mounted with Stirrer

ITEM #		
MODEL #		
NAME #		
SIS #		
AIA#		



586036 (PBOT30RWEO)

Electric tilting Boiling Pan 300lt prearranged for stirrer, GuideYou panel, wall mounted

Short Form Specification

Item No.

AISI 304 stainless steel construction. Deep drawn vessel in AISI 316 stainless steel Insulated and counterbalanced lid Motorized tilting with variable speed control. Pan can be tilted beyond 90° to completely empty the food. Stirring rotation speed 21rpm. Stirrer drive shaft included, stirrer blades to be ordered separately. Food is uniformly heated via the base and the side walls of the pan by an indirect heating system using integrally generated saturated steam at a maximum temperature of 125° C in a jacket with an automatic deaeration system. Safety valve avoids overpressure of the steam in the jacket. Safety thermostat protects against low water level in the double jacket. TOUCH control panel. SOFT function. Possibility to store recipes in single or multiphase cooking process, with different temperature settings. Built in temperature sensors for precise control of cooking process. IPX6 water resistant. Configuration: wall mounted

Main Features

- Kettle is suitable to boil, steam, poach, braise or simmer all kinds of produce.
- Isolated upper well rim avoids risk of harm for the user.
- Ergonomic vessel dimensions, with a large diameter and shallow depth facilitates stirring and gentle food handling.
- Edge of the large pouring lip can be equipped with a strainer (option).
- Motorized, variable pan tilting with "SOFT STOP". Tilting and pouring speeds can be precisely adjusted. Pan can be tilted over 90° to facilitate pouring and cleaning operations.
- Built in temperature sensor to precisely control the cooking process.
- USB connection to easily update the software, upload/download recipes and download HACCP data.
- IPX6 water resistant.
- Connectivity ready for real time access to connected appliances from remote and data monitoring (requires optional accessory – contact the Company for more details).
- Max pressure of inner jacket at 1.7 bar; minimum working pressure at 1 bar. Allows temperature control between 50 and 110°C.

Construction

- Cooking vessel in 1.4435 (AISI 316L) stainless steel featuring directional pouring lip. Doublejacket in 1.4404 (AISI 316L) stainless steel designed to operate at a pressure of 1.5 bar.
- External panelling and internal frame made of 1.4301 (AISI 304) stainless steel.
- Double-lined insulated lid in 1.4301 (AISI 304) stainless steel mounted on the cross beam of the unit, counterbalanced by a hinge that remains open in all positions.
- Safety valve avoids overpressure of the steam in the double jacket.
- Safety thermostat protects against low water level in the double jacket.
- Water mixing tap is available as optional accessory to make water filling and pan cleaning easier.
- Ergonomic and user friendly thanks to the high tilting position and the pouring lip design which allow to easily fill containers.
- Front-mounted inclined led "TOUCH" control panel with recessed deep drawn casing, features self-explanatory display functions which guide operator throughout the cooking process: simultaneous display of actual and set temperature as well as set cooking time and remaining cooking time; real time clock;

APPROVAL:





High Productivity Cooking Electric Tilting Boiling Pan, 300lt, Wall mounted with Stirrer

"SOFT" control for gentle heating up for delicate food; 9 power simmering levels from gentle to heavy boiling; timer for deferred start; error display for quick trouble-shooting.

- Minimised presence of narrow gaps for easier cleaning of the sides to meet the highest hygiene standards.
- Can be prearranged for energy optimisation or external surveillance systems (optional).
- Possibility to store recipes in single or multiphase cooking process, with different temperature settings.
- 98% recyclable by weight; packaging material free of toxic substances.
- Stirrer with rotation speed of 21 RPMs.
- GuideYou Panel activated by the uservia settings to easily follow the multiphase recipes, granting a proper and controlled cooking and a better appliance optimization.

The system will provide maintenance reminders, in line with ESSENTIA program, helping the user to properly take care of the product, avoiding downtimes.

- Highly-visible and bright led TOUCH control panel features user-friendly icons and intuitive selfexplanatory command options. Display visualizes:
 - Actual and set temperature
 - Set and remaining cooking time
 - Pre-heating phase (if activated)
 - GuideYou Panel (if activated)
 - Deferred start
 - Soft Function to reach the target temperature smoothly
 - 9 Power Control levels from simmering to fierce boiling
 - Pressure mode (in pressure models)
 - Stirrer ON/OFF settings (in round boiling models)
 - Error codes for quick trouble-shooting
 - Maintenance reminders

Included Accessories

• 1 of Emergency stop button -PNC 912784 factory fitted

Optional Accessories

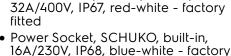
Strainer for 300, 400 and 500lt tilling boiling pans	PNC 910006	
Measuring rod for 300lt tilting boiling pans	PNC 910047	
• Grid stirrer for 300lt boiling pans	PNC 910066	
• Grid stirrer and scraper for 300lt boiling pans	PNC 910096	
 Food tap strainer rod for stationary round boiling pans 	PNC 910162	

PNC 911966

PNC 912187

PNC 912468 🔲

- FOOD TAP STRAINER PBOT
- C-board (length 1500mm) for tilling units - factory fitted
- Power Socket, CEE16, built-in, 16A/400V, IP67, red-white factory fitted



Power Socket, CEE32, built-in,

Power Socket, TYP23, built-in,

• Power Socket, SCHUKO, built-in, 16A/230V, IP68, blue-white - factory fitted

16A/230V, IP55, black - factory fitted • Power Socket, TYP25, built-in, 16A/400V, IP55, black - factory fitted

 Power Socket, SCHUKO, built-in, 16A/230V, IP55, black - factory fitted

 Power Socket, CEE16, built-in, 16A/230V, IP67, blue-white - factory • Power Socket, TYP23, built-in,

16A/230V, IP54, blue - factory fitted · Power Socket, SCHUKO, built-in, 16A/230V, IP54, blue - factory fitted

 Power Socket, TYP25, built-in, 16A/400V, IP54, red-white - factory fitted Manometer for tilting boiling pans -

factory fitted Automatic water filling (hot and cold) for tilting units - to be ordered with water mixer - factory fitted

 Kit energy optimization and potential free contact - factory fitted Mainswitch 60A, 10mm² - factory

• Spray gun for tilting units - against wall (height 400mm) - factory fitted • Food tap 2" for tilting boiling pans

(PBOT) - factory fitted Mixing tap with drip stop, two knobs, 815mm height, 600mm swivelling depth for PBOT/PFET -

factory fitted • Mixing tap with drip stop, two knobs, 815mm height, 450mm swivelling depth for PBOT/PFET factory fitted

• Mixing tap with drip stop, two knobs, 685mm height, 600mm swivelling depth for PBOT/PFET factory filted

 Mixing tap with drip stop, two knobs, 685mm height, 450mm swivelling depth for PBOT/PFET factory fitted

 Mixing tap with two knobs, 520mm height, 600mm swivelling depth for PXXT- KWC - factory fitted

• Mixing tap with one lever, 564mm height, 450mm swivelling depth for PXXT- KWC - factory fitted

PNC 912469

PNC 912470

PNC 912471

PNC 912472 PNC 912473

PNC 912474

PNC 912475

PNC 912476

PNC 912477

PNC 912490 PNC 912735

PNC 912737

PNC 912774

PNC 912775 PNC 912779

PNC 913554

PNC 913555

PNC 913556

PNC 913557

PNC 913567

PNC 913568





High Productivity Cooking Electric Tilting Boiling Pan, 300lt , Wall mounted with Stirrer

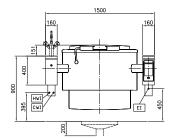
Connectivity kit for ProThermetic PNC 913577 D
 Boiling and Braising Pans ECAP - factory fitted





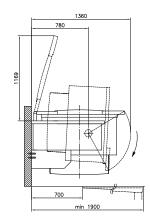
High Productivity Cooking Electric Tilting Boiling Pan, 300lt, Wall mounted with Stirrer





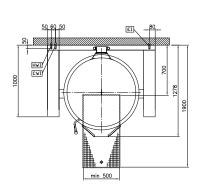
Side

Top



CWI1 = Cold Water inlet 1 (cleaning) ΕI Electrical inlet (power)

Hot water inlet



Electric

Supply voltage:

586036 (PBOT30RWEO) 400 V/3N ph/50/60 Hz

Total Watts: 36.6 kW

Installation:

Type of installation: Wall mounted

Key Information:

Round; Tilling; Pre-arranged Configuration:

for stirrer

Working Temperature MIN: 50 °C Working Temperature MAX: 110 °C Vessel (round) diameter: 900 mm Vessel (round) depth: 570 mm External dimensions, Width: 1500 mm External dimensions, Depth: 1000 mm External dimensions, Height: 400 mm 430 kg Net weight: Net vessel useful capacity: 300 It Tilling mechanism: **Automatic** Double jacketed lid:

Heating type: Indirect

Energy Consumption

Standard:

Item heated:

From 0°C to 0°C Heat up temperature:

Heat up time: 0 min

Sustainability

Energy consumed in heat up

phase:

Energy efficiency: 0 %







